

4A LED Driver 4A LED Driver



Description

4A LED Driver

Power and Control heavy load of LED Controls the Light color , brightness , dimming and color mixing for your LED lights.

Can be used in any location that require energy saving, intelligent control such as Convention Center, Hotel, Shopping Mall, Residential Building, Banquet Room, Stadium, Airport, Theme Park, Gymnasium, Intelligent Villa, Smart Mansion.

Model	Part #	
SB-WM-LED3A	WM-LED3A	

Features

• Input Signal : DMX512 P

Output channel : three channel RGB (DC24V/4A)

• Applicable lamp : RGB LED

Specifications

Power input: AC 220V

50Hz/60Hz

Frequency: 50~60Hz

Working temperature:

0°C ~ +45°C

Working relative humidity: 20% - 90%

Storage temperature: -40°C-+55°C

Storage relative humidity: 10% - 93%

Output channel: 3ch RGB

Signal Interface: DMX512

Installation: wall mounting

Applications

Dimensions

Front: 310×230×87(mm)

Available Accessories

Brief Specification Wording

High Load LED controller 4 A 3 ch , Wall Mount driven by DMX512 Signal $\,$

Important To Work

Pre-Requisite

DMX512 controller SB-DN-512DMX, or SB-DN-48DMX

Wiring Instruction

DMX cable, 24V Power Cable



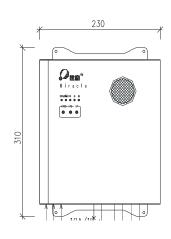
Page Related To

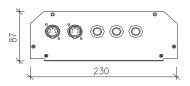


Connection Diagrams and Engineering Schematics




Product Details and Sizes





088

Front View Side View



High Definition Living

35mm DIN rail mounting (8P)

Engraving	Net Weight	Box Size	Gross Weight		
Connection Diagram					
	-		<u> </u>		
	Pana* 1711				
	- TET	- 1	H+19		
BUS Network					
.•.					
SMART-HDL	com www.smarthdl.com digito	om@eim ae	088		

digitcom@eim.ae

www.sbuspro.com www.smarthdl.com